



PE Determiner Portal Registration and Log on Workshop



Purpose

This training will provide step by step instructions for Presumptive Eligibility Determiners on how to register to be an active user on the New Mexico Medicaid Web Portal.



Topics of this Workshop

New Presumptive Eligibility (PE) Determiner

- Welcome Letter
- Web Registration
- Portal Log on

Available Resources

Technical Support




Welcome Letter

Some Key Points:

- Each PE Determiner will receive a Welcome Letter. This letter will provide you with your NM Medicaid Number (also known as your PE Determiner number).
- This Number is associated with you; it may be transferable
 if you change agencies (contact MAD PE Program Staff if you have question
 regarding transferring your PED number)

What to expect on your Welcome Letter:

- Provider Enrollment / Credentialing
- Name of certified PED.
- Address provided on the application (confirm with your organization what address to use)
- 4. NM Provider Determiner number and starting date.





New Mexico Medicaid Portal Registration

Once you have completed the PE Determiner application process and received the welcome letter with your NM Medicaid PE Determiner number, you register as a user on the NM Medicaid Portal.

To register as a user on the NM Medicaid Portal, you will need your PED number. You may then go on-line to access the New Mexico Medicaid Web Portal Provider Registration page.



Portal Provider Registration

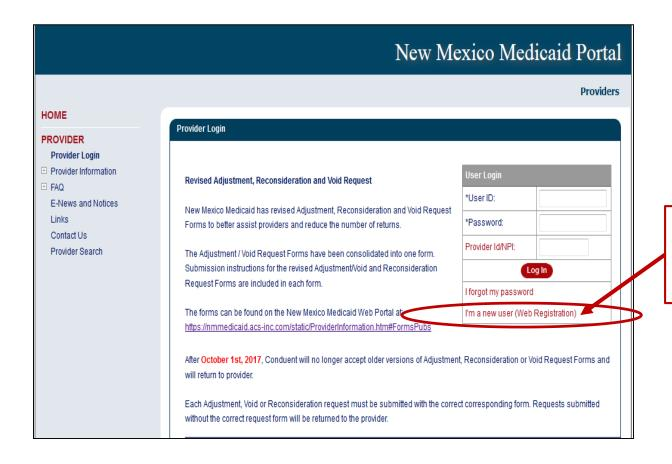
https://nmmedicaid.portal.conduent.com/static/index.htm



On the Portal's home page, click "Log in to:"

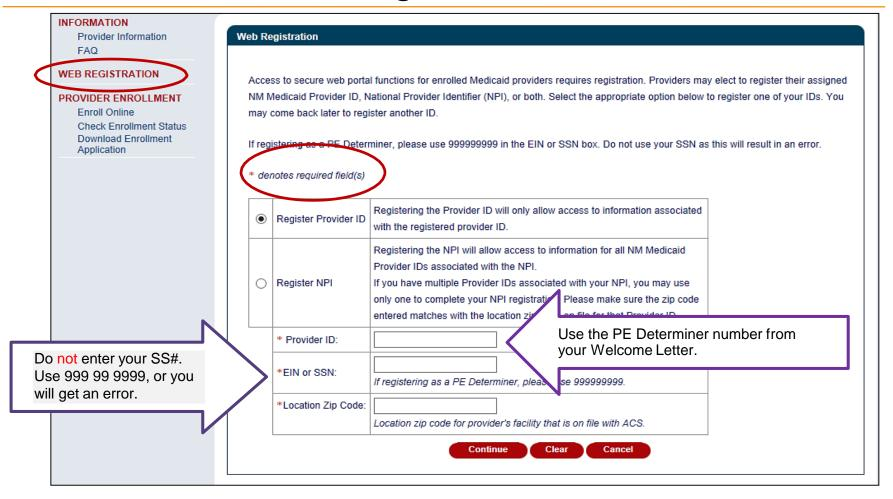


How to Register



Click "I'm a new user (Web Registration)"

How to Register Continued



How to Register Continued

Select Master Administrator

You must now select your Master Administrator by designating either a new or existing user.

The Master Administrator will have the authority to create/edit/delete the portal users within your provider organization. The first registered user in a provider organization will be designated as the Master Administrator. If the need arises, you may contact the
HIPAA Help Desk">HIPAA Help Desk to have a new Master Administrator assigned.

Please select one of the following options:

Create a new user to be your Master Administrator.

Assign an existing user to be your Master Administrator.

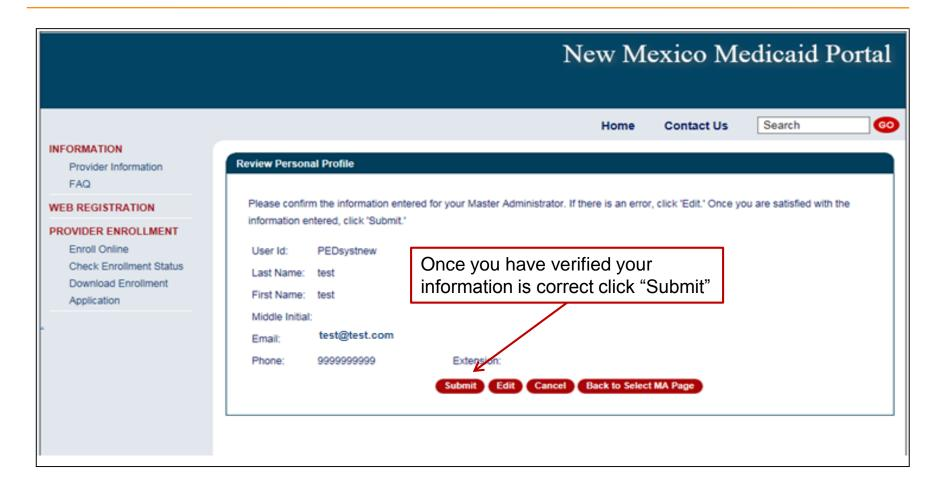
Click here to create a User ID on the web portal.

Cancel

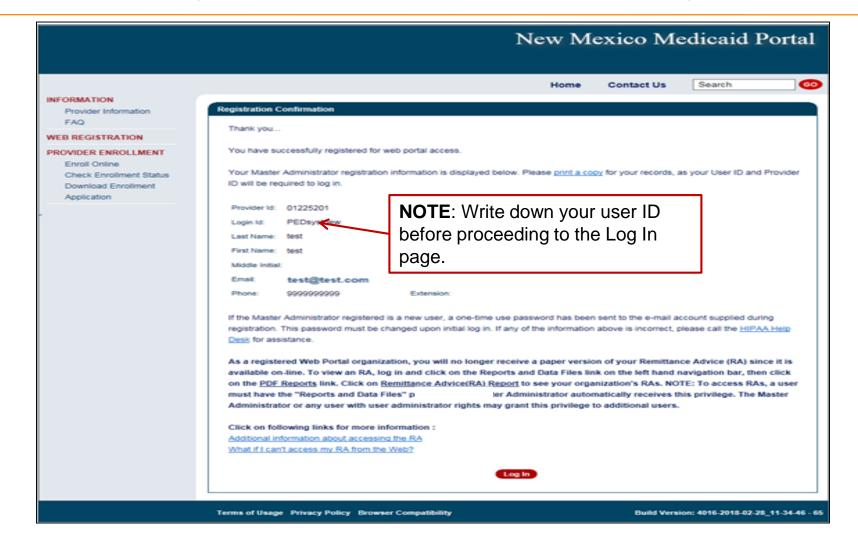
How To Register Continued



How To Register Continued



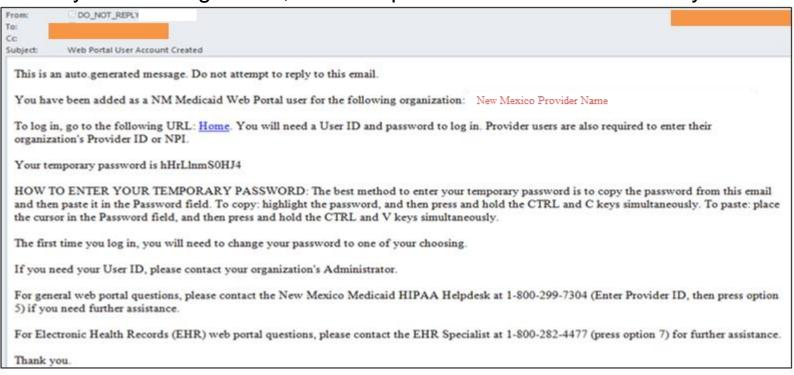
Registration Confirmation Page





User Confirmation Email

Once you have registered, an initial password will be emailed to you:





User Login

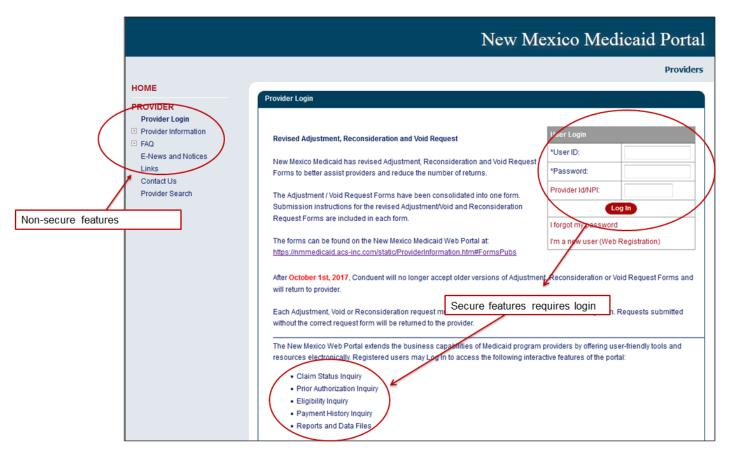
After you receive the user confirmation e-mail, you must log-in to complete your registration. To complete registration, you must enter:

- Your User ID (created during the Web Registration process)
- The initial password sent to you via email
- Your PE Determiner number

When you log in for the first time, you will be required to change your password. The password must meet certain standards that will be described to you on the web page.



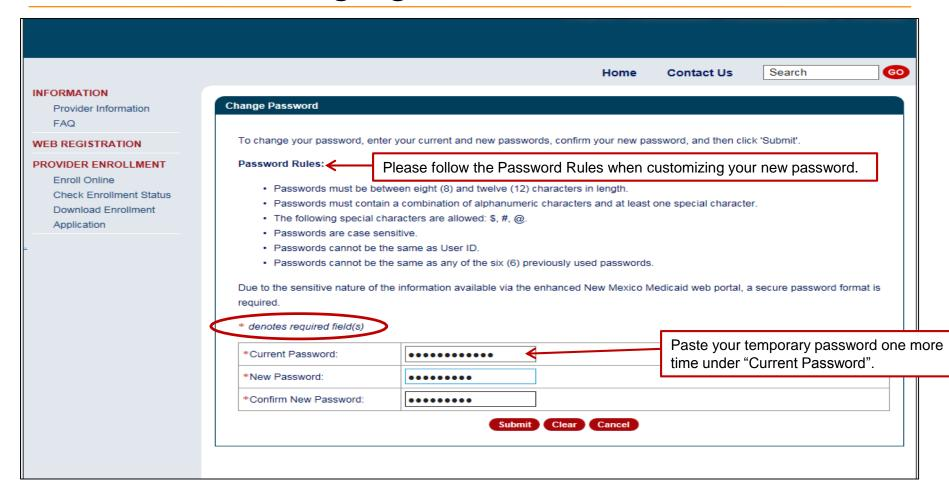
Web Portal Log In



Logging In



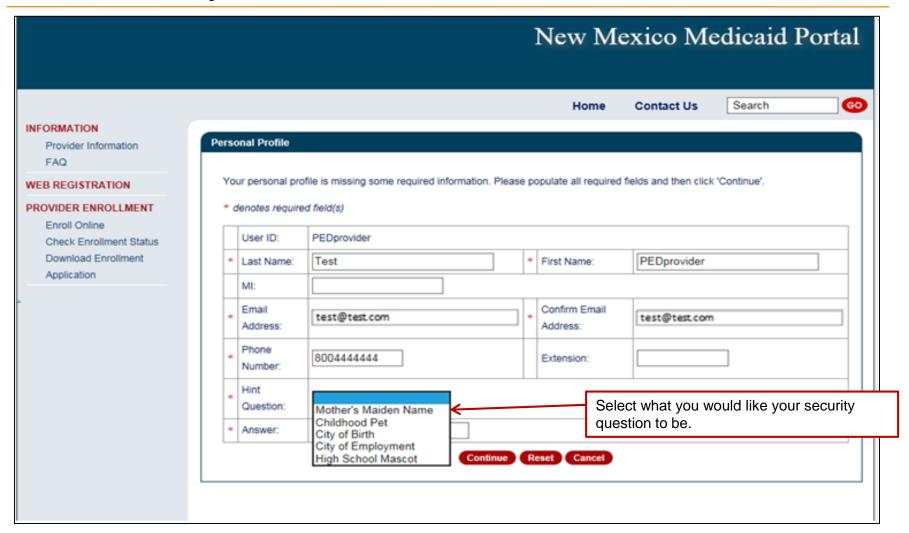
Changing Your Password



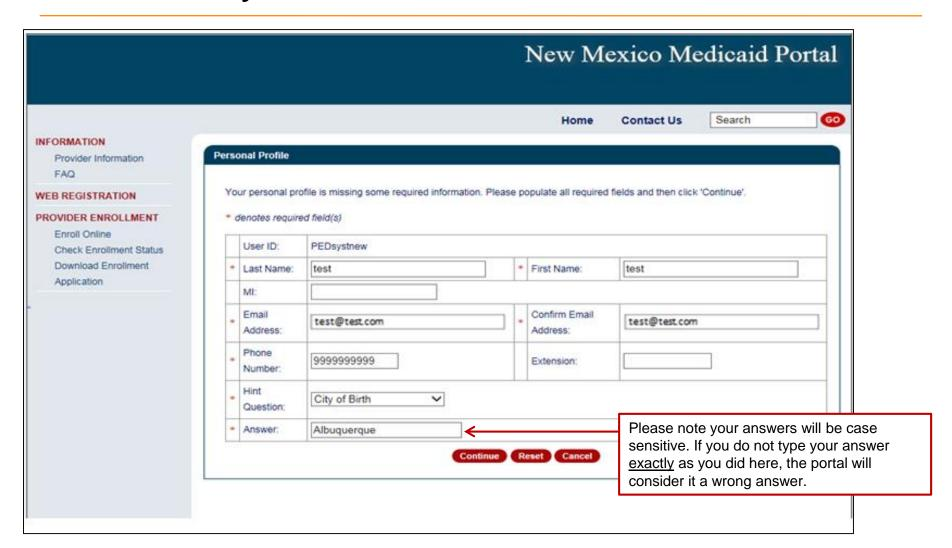
Personal Profile



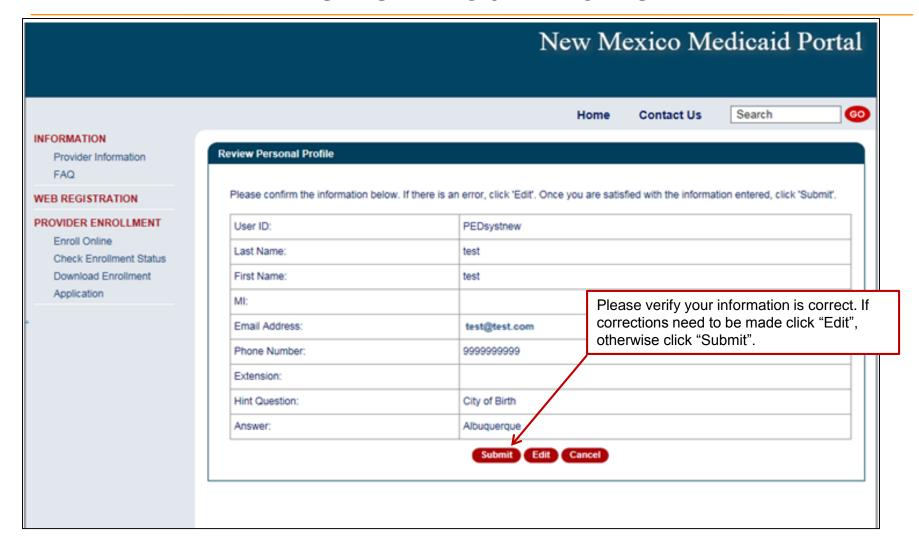
Security Questions for First Time Users



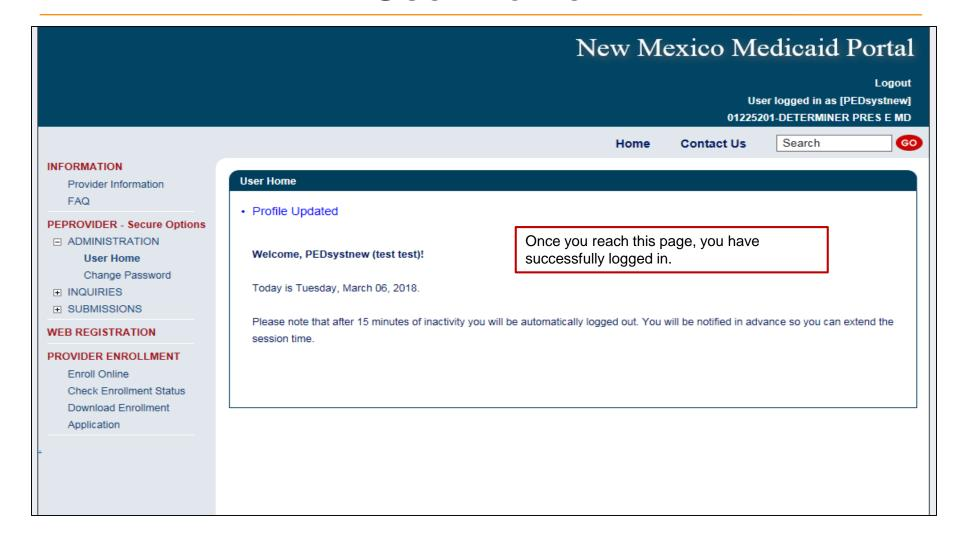
Security Questions for First Time Users



Review Your Profile

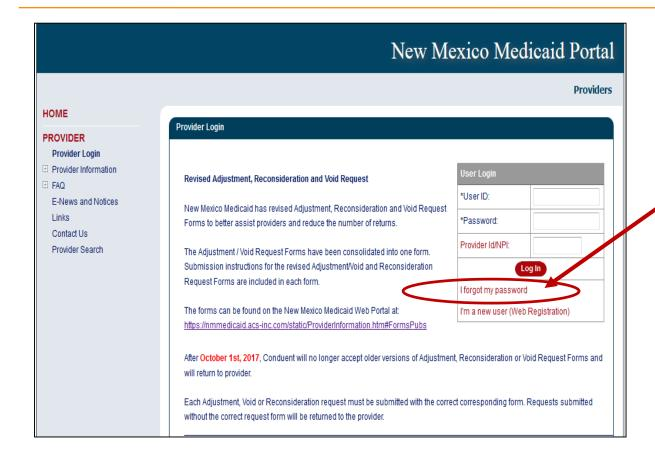


User Home





User Login – Forgot Password



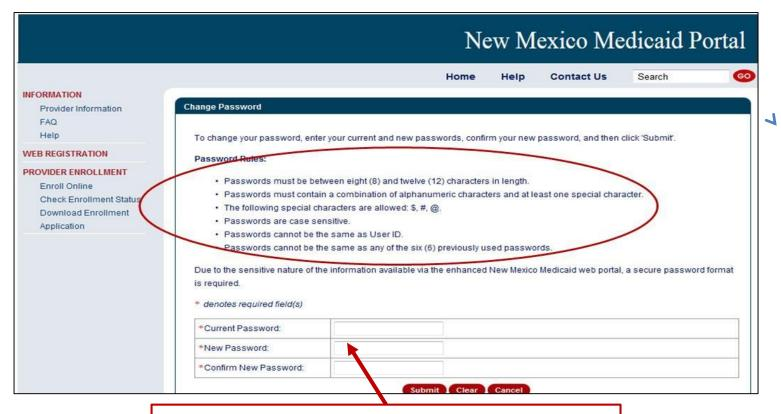
If you forget your password click "I forgot my password"

User Login – Forgot Password





User Login – Forgot Password



Create your new password. The password must meet the rule circled above.

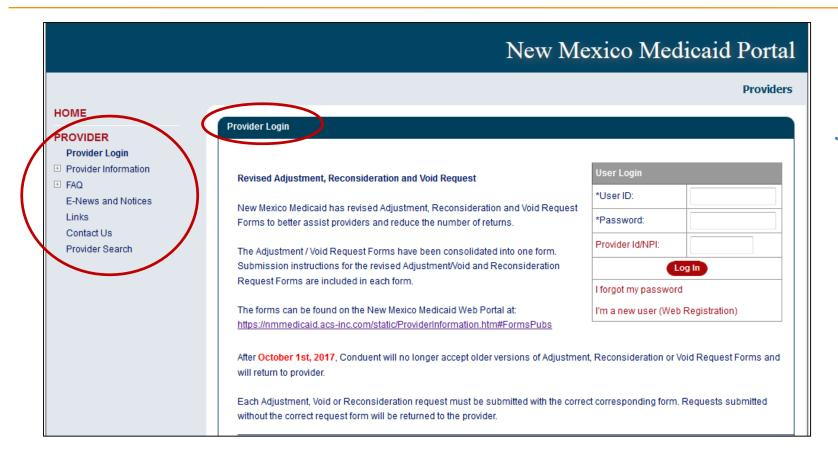


User Login Tips

- After 15 minutes of inactivity, you will automatically be logged out of the Portal. If pop-ups are allowed, it will warn you that you will be logged out soon and give you the opportunity to click so that your session is extended and will not time out.
- Sometimes you will miss the warning and be logged out.
- You will need to change your password every 60 days.
- You will be notified via e-mail four (4) days before the password expires and given an opportunity to change it every time you log in during those 4 days until you are finally required to change it.



Resources - On the Portal





Resources On the Portal – PED Forms

PEDs must always use current PED Forms. The most up to date versions are available on the Portal:

https://nmmedicaid.portal.conduent.com/static/ProviderInformation.htm

Торіс	Word	Adobe
PE MOSAA Portal Registration Workshop Presentation	Not Available	PDF Format
MAD 008 - Household Size and Income Calculation Worksheet	Not Available	PDF Format
MAD 011 - Presumptive Eligibility (PE) Applicant Information Form	Not Available	PDF Format
MAD 070 - Medicaid Presumptive Eligibility Authorization Form	Not Available	PDF Format
MAD 100 - Medicaid Application for Assistance	Not Available	PDF Format
MAD 217 - PE Determiner Update	Not Available	PDF Format
MAD 222 - Federal Poverty Guidelines - Medical Assistance for Men, Women and Children	Not Available	PDF Format
PE and PE Plus Training Manual	Not Available	PDF Format
SPANISH FORMS		
MAD 011 SP - Formulario de Informacion Para la Solicitud de Probable Eligibilidad (Siglas en Ingles PE)	Not Available	PDF Format
MAD 100 SP - Solicitud Para Asistencia de Medicaid	Not Available	PDF Format



New Mexico Medicaid Resources

New Mexico Medicaid Online

Provider Information

Provider Login Screen Notices

Provider E-News Newsletters

- Medicaid Provider Relations Call Center
- Provider Communication Updates
- Provider Field Representative
- Provider Webinars
- Open Forums and Live Training Sessions

Continued on next page . . .



New Mexico Medicaid Resources Continued

New Mexico Medicaid Portal – https://nmmedicaid.portal.conduent.com/static/index.htm

Claim Inquiries, Eligibility Verification, Electronic Claim Submission, Provider Manuals, E-News

NM Human Services Department – http://www.hsd.state.nm.us/mad/ Supplements, Memos, Provider Billing Packets and Policy

Medical Assistance Division – PE Program Staff – <u>HSD.PEDeterminers@state.nm.us</u>
Assistance with PE Applications, PE Determinations, MAD 070, PE Training, PE Certification

Consolidated Customer Service Center (CCSC) Helpdesk– (800) 299 - 7304. Claim Status, Eligibility, Prior Authorization, Medicaid Updates

Consolidated Customer Service Center (CCSC) Helpdesk - NM.Providers@state.nm.us

Claim research assistance, general Medicaid inquiries, Provider Enrollment Applications, Forms & Instructions

HIPAA Helpdesk - HIPAA.desknm@state.nm.us

Assistance on NM Web Portal, EDI inquiries, and Online Claim Submission with DDE (Direct Data Entry)

Consolidated Customer Service Center (CCSC) Helpdesk – (800) 283-4465

Eligibility inquiries, Fee-for-Service Replacement Medicaid Identification Card, Enroll or change a Managed Care Organization and Eligibility application status

Medical Assistance Division, Program Rules – http://www.hsd.state.nm.us/providers/rules-nm-administrative-code-.aspx NMAC for Programs administered by the Medical Assistance Division

Yes New Mexico - https://www.yes.state.nm.us/yesnm/home/index Apply, check, update, or renew Medical Assistance (Medicaid) benefits

